

# **Applicable Features & Installation Types**

- Stainless steel construction
- Offering (2) substrate specific installation types
- Technologies for both wet and dry areas
- Patented anchoring for waterproofed systems
- Minimal residential style accessories
  BUY US ONCE FOR LIFE



**VICTORIA**<sup>™</sup>

200 & 201 SERIES

# **GRAB BARS**

18", 24", 36", 42"

#### **CODES / STANDARDS COMPLIANCE**

Meets or exceeds the following at date of manufacture:

- All applicable US Federal and State material regulations
- ASTM F446 Standards and conforms to ADA guidelines

Т	Complete Kit	Anchor PermaTile™ Rough-In	G	Complete Kit	Anchor Surface Mounting Plate			
Tile Thickness Range 5/32" – 1/2" (4mm – 13mm)		Tile Substrates 1/2" Integrate into Substrate	Gypsum	Wallboard Surfaces	<b>Wallboard Substrates</b> 1/2" or 5/8", Attach to Blocking Only			



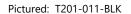
Pictured: T200-022-ORB

РТ	Rough-In Only Kit	Mates with (sold separately)					
	Kough-in Only Kit	TX = Trim Only Kit					
	kness Range I/2" (4mm – 13mm)	Tile Substrates 1/2" Integrate into Substrate					



Mates with (sold separately)

PT = Rough-In Only Kit



Pictured: T200-011-BN

Tile Thickness Range 5/32″ – 1/2″ (4mm – 13mm)

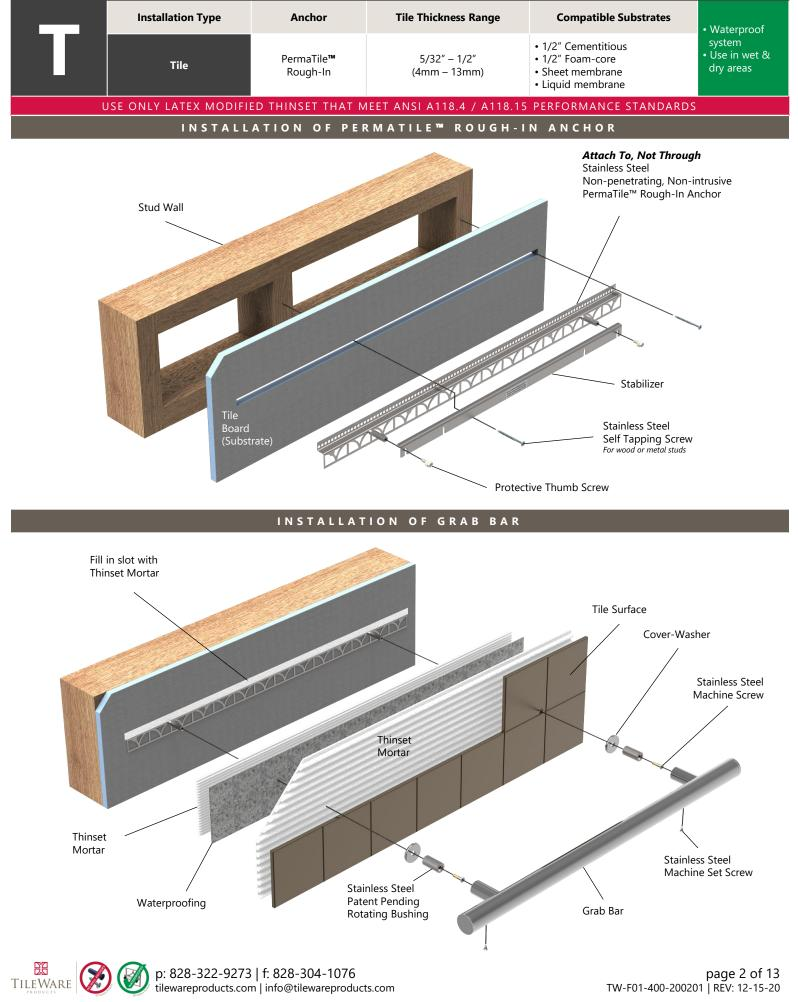
**Trim Only Kit** 

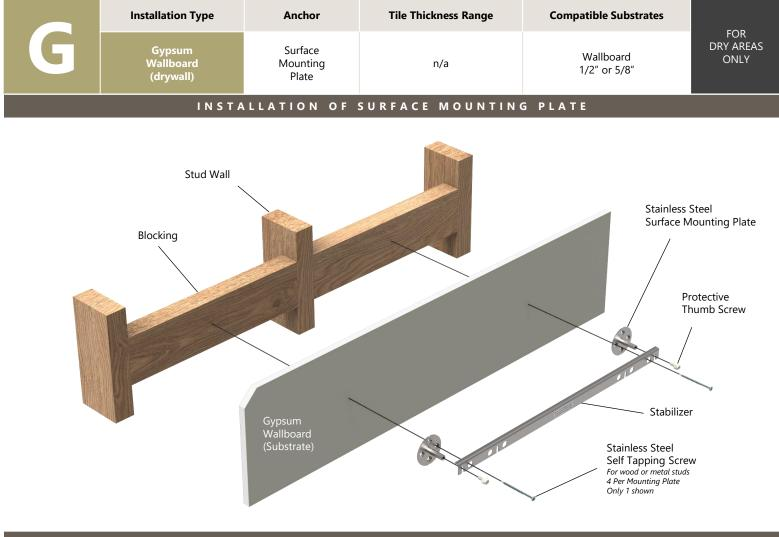


Pictured: PT100-509

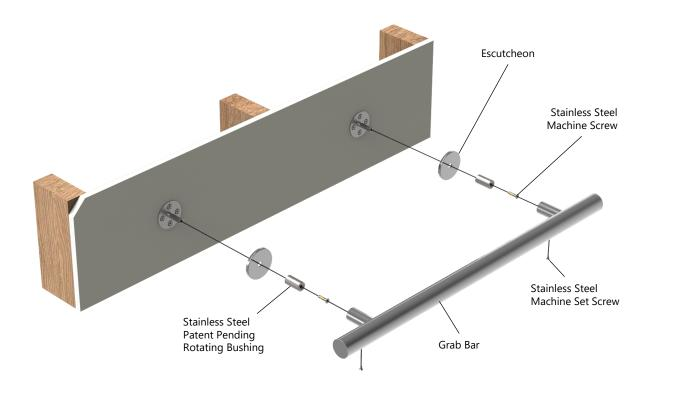


page 1 of 13 TW-F01-400-200201 | REV: 12-15-20





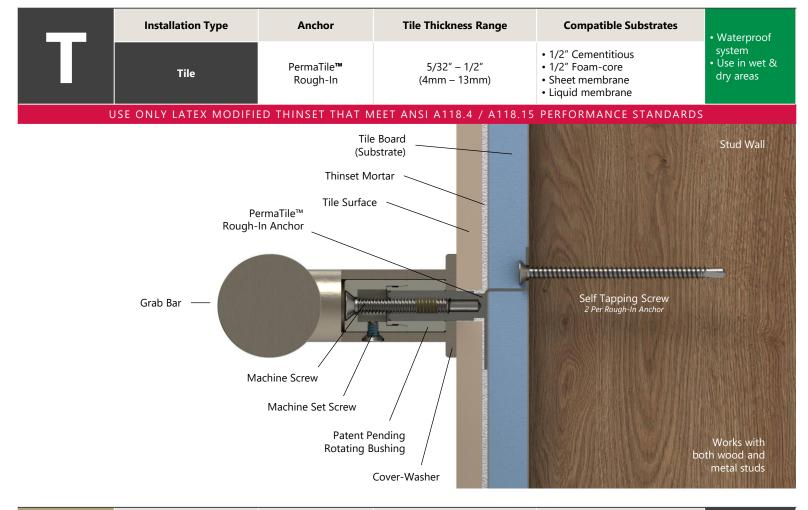
### INSTALLATION OF GRAB BAR



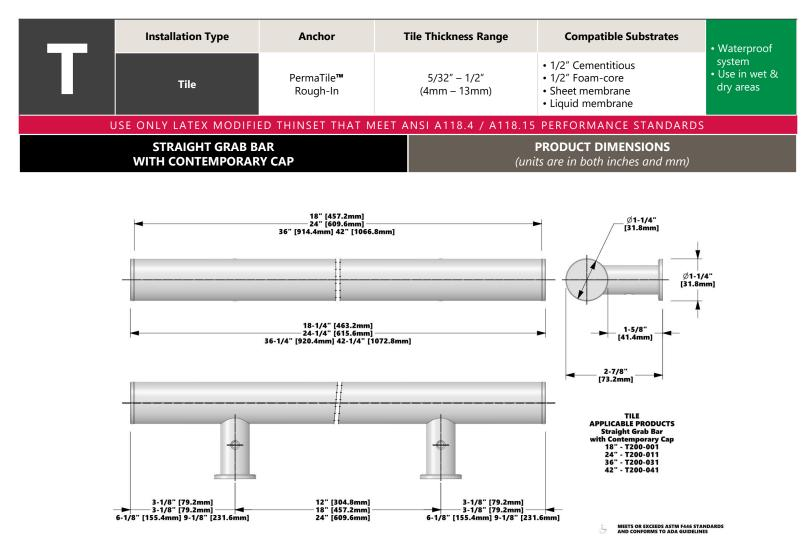
TILEWARE P: 828-322-9273 | f: 828-304-1076 tilewareproducts.com | info@tilewareproducts.com

page 3 of 13 TW-F01-400-200201 | REV: 12-15-20

©2012-2020 TileWare Global, LLC dba TileWare Products. All rights reserved.







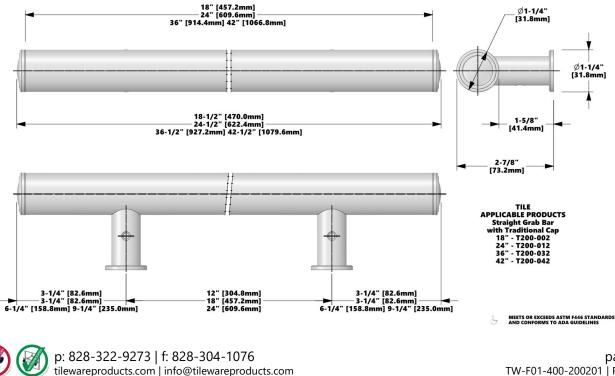
**STRAIGHT GRAB BAR** 

**PRODUCT DIMENSIONS** (units are in both inches and mm)

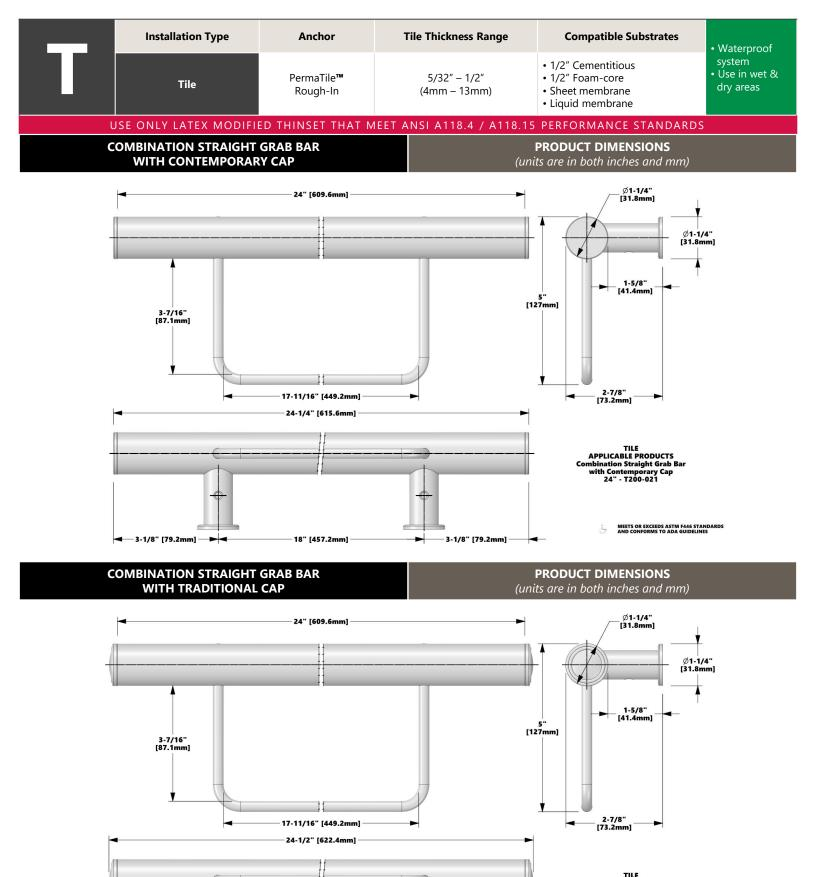
# WITH TRADITIONAL CAP

83

TILEWARE



page 5 of 13 TW-F01-400-200201 | REV: 12-15-20



APPLICABLE PRODUCTS mbination Straight Grab Bar with Traditional Cap 24" - T200-022

> MEETS OR EXCEEDS ASTM F446 STANDARDS AND CONFORMS TO ADA GUIDELINES

page 6 of 13 TW-F01-400-200201 | REV: 12-15-20

©2012-2020 TileWare Global, LLC dba TileWare Products. All rights reserved. PermaTile<sup>™</sup> Fastener Patented. US Patent No. 8,161,700, Australian Patent No. 2011205360, Canadian Patent No. 2,787,033

3-1/4" [82.6mm]

18" [457.2mm]

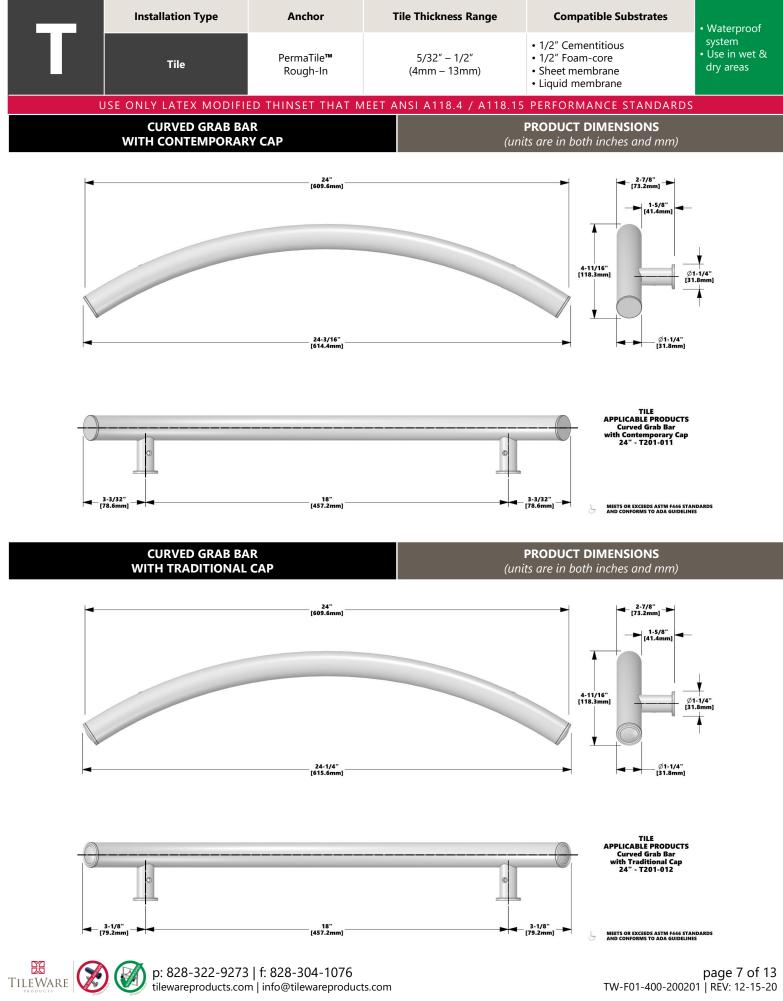
p: 828-322-9273 | f: 828-304-1076

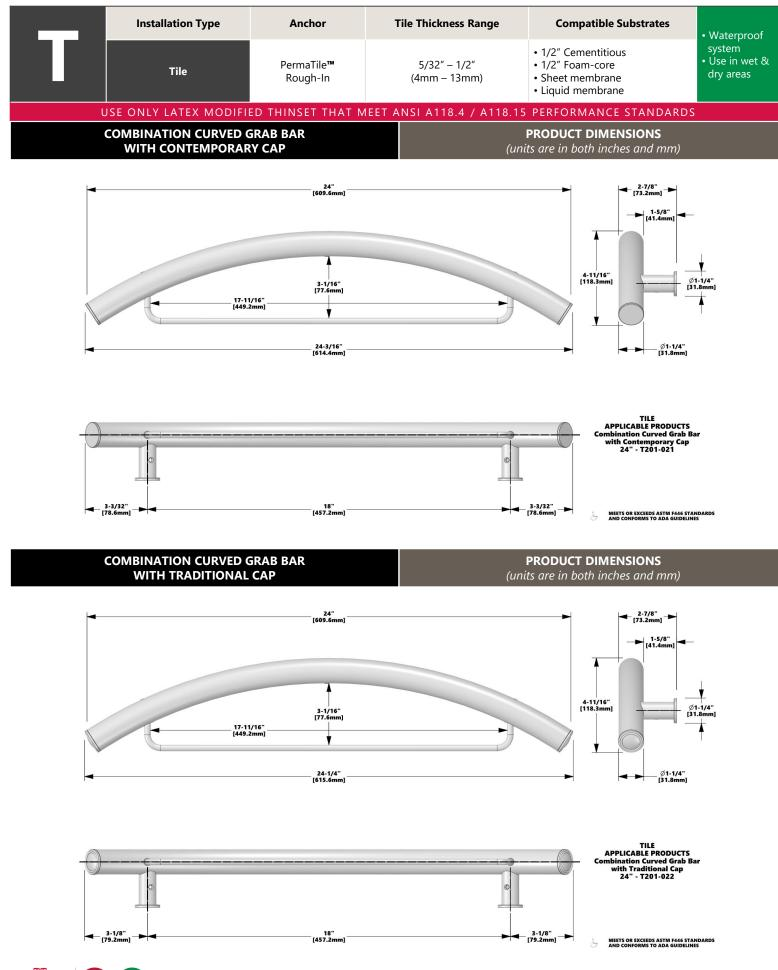
tilewareproducts.com | info@tilewareproducts.com

- 3-1/4" [82.6mm]

83

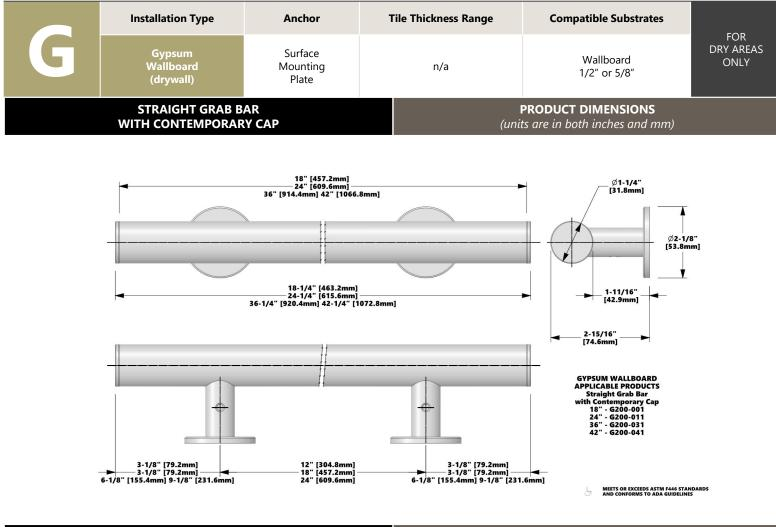
TILEWARE





TILEWARE () p: 828-322-9273 | f: 828-304-1076 tilewareproducts.com | info@tilewareproducts.com

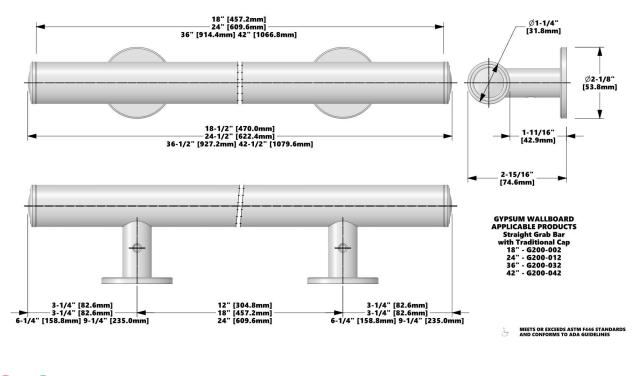
page 8 of 13 TW-F01-400-200201 | REV: 12-15-20



**PRODUCT DIMENSIONS** 

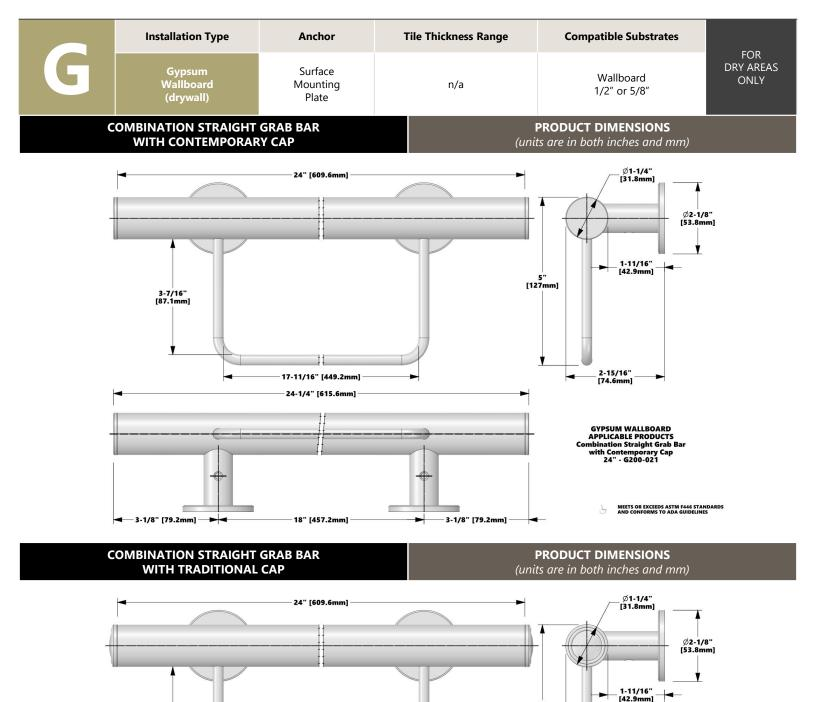
#### **STRAIGHT GRAB BAR** WITH TRADITIONAL CAP

(units are in both inches and mm)



83 p: 828-322-9273 | f: 828-304-1076 TileWare tilewareproducts.com | info@tilewareproducts.com

page 9 of 13 TW-F01-400-200201 | REV: 12-15-20



3-1/4" [82.6mm]

17-11/16" [449.2mm] - 24-1/2" [622.4mm] -

18" [457.2mm]

p: 828-322-9273 | f: 828-304-1076

tilewareproducts.com | info@tilewareproducts.com

3-7/16" [87.1mm]

3-1/4" [82.6mm]

83

TILEWARE

[127mm]

۲

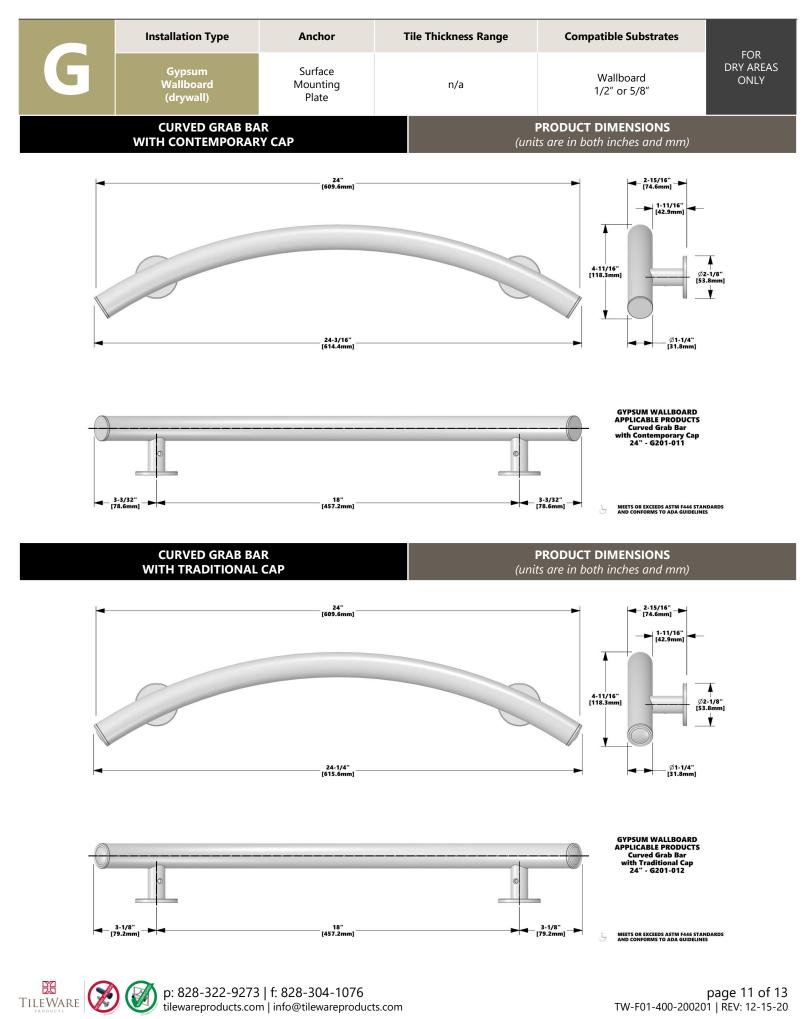
2-15/16" [74.6mm]

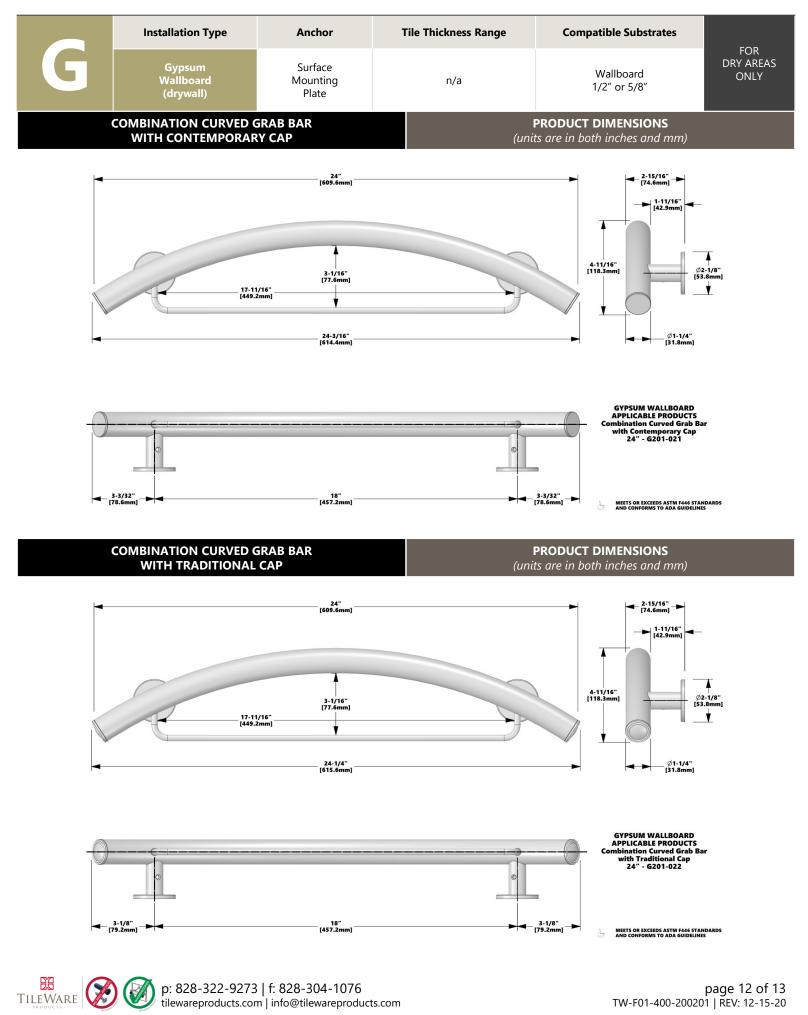
Co

GYPSUM WALLBOARD APPLICABLE PRODUCTS mbination Straight Grab Bar with Traditional Cap 24" - G200-022

> page 10 of 13 TW-F01-400-200201 | REV: 12-15-20

MEETS OR EXCEEDS ASTM F446 STANDARDS AND CONFORMS TO ADA GUIDELINES





PRODUCT MATRIX																
	PREFIX CODE = INSTALLATION TYPE		PermaTile™ Rough-In Only Kit		Model (SKU)	PRODUCT DESCRIPTION	CAP STYLE			COLOR (METAL FINISH)		SH)	PRODUCT WEIGHT Kit Color Codes			
Т	G	ТХ	ΡΤ	PT100-514	200-00 <mark>1</mark> -COLOR	ADA 18" Straight Grab Bar Contemporary Cap	1	PC	BN	ORB	BLK	COMING SOON	T TX	2.75 lbs 1.75 lbs	G PT	2.75 lbs 0.90 lbs
Т	G	ТХ	РТ	PT100-514	200-00 <mark>2</mark> -COLOR	ADA 18" Straight Grab Bar Traditional Cap	2	PC	BN	ORB	BLK	COMING SOON	T TX	2.75 lbs 1.75 lbs	G PT	2.75 lbs 0.90 lbs
т	G	ТХ	ΡΤ	PT100-509	200-01 <mark>1</mark> -COLOR	ADA 24" Straight Grab Bar Contemporary Cap	1	PC	BN	ORB	BLK	COMING SOON	T TX	3.10 lbs 2.00 lbs	G PT	3.10 lbs 1.00 lbs
Т	G	ТХ	ΡΤ	PT100-509	200-01 <mark>2</mark> -COLOR	ADA 24" Straight Grab Bar Traditional Cap	2	PC	BN	ORB	BLK	COMING SOON	T TX	3.10 lbs 2.00 lbs	G PT	3.10 lbs 1.00 lbs
Т	G	ТХ	РТ	PT100-509	200-02 <mark>1</mark> -COLOR	ADA Combination 24" Straight Grab Bar Contemporary Cap	1	PC	BN	ORB	n/a	COMING SOON	T TX	4.95 lbs 2.95 lbs	G PT	4.95 lbs 1.00 lbs
Т	G	ТХ	PT	PT100-509	200-02 <mark>2</mark> -COLOR	ADA Combination 24" Straight Grab Bar Traditional Cap	2	PC	BN	ORB	n/a	COMING SOON	T TX	4.95 lbs 2.95 lbs	G PT	4.95 lbs 1.00 lbs
т	G	ТХ	РТ	PT100-515	200-03 <mark>1</mark> -COLOR	ADA 36" Straight Grab Bar Contemporary Cap	1	PC	BN	ORB	n/a	COMING SOON	T TX	3.90 lbs 2.70 lbs	G PT	3.90 lbs 1.10 lbs
Т	G	ТХ	РТ	PT100-515	200-03 <mark>2</mark> -COLOR	ADA 36" Straight Grab Bar Traditional Cap	2	PC	BN	ORB	n/a	COMING SOON	T TX	3.90 lbs 2.70 lbs	G PT	3.90 lbs 1.10 lbs
Т	G	ТХ	РТ	PT100-515	200-04 <mark>1</mark> -COLOR	ADA 42" Straight Grab Bar Contemporary Cap	1	PC	BN	n/a	n/a	COMING SOON	T TX	4.10 lbs 2.90 lbs	G PT	4.10 lbs 1.10 lbs
Т	G	ТХ	РТ	PT100-515	200-04 <mark>2</mark> -COLOR	ADA 42" Straight Grab Bar Traditional Cap	2	PC	BN	n/a	n/a	COMING SOON	T TX	4.10 lbs 2.90 lbs	G PT	4.10 lbs 1.10 lbs
Т	G	ТХ	РТ	PT100-509	201-01 <mark>1</mark> -COLOR	ADA 24" Curved Grab Bar Contemporary Cap	1	PC	BN	ORB	BLK	COMING SOON	T TX	4.40 lbs 2.40 lbs	G PT	4.40 lbs 1.00 lbs
Т	G	ТХ	РТ	PT100-509	201-01 <mark>2</mark> -COLOR	ADA 24" Curved Grab Bar Traditional Cap	2	PC	BN	ORB	BLK	COMING SOON	T TX	4.40 lbs 2.40 lbs	G PT	4.40 lbs 1.00 lbs
Т	G	ТХ	ΡΤ	PT100-509	201-02 <mark>1</mark> -COLOR	ADA Combination 24" Curved Grab Bar Contemporary Cap	1	PC	BN	ORB	n/a	COMING SOON	T TX	4.90 lbs 2.90 lbs	G PT	4.90 lbs 1.00 lbs
Т	G	ТХ	ΡΤ	PT100-509	201-02 <mark>2</mark> -COLOR	ADA Combination 24" Curved Grab Bar Traditional Cap	2	PC	BN	ORB	n/a	COMING SOON	T TX	4.90 lbs 2.90 lbs	G PT	4.90 lbs 1.00 lbs

#### **PRODUCT CONFIGURATOR PROCEDURE**

Select a 'Prefix Code' and attach to 'Model (SKU)' 1. Example: **T**200-001

Replace the word 'Color' with desired suffix 'Metal Finish' 2. Example: T200-001-PC

#### CAP STYLE CODE 1 Contemporary Traditional

#### **COLOR (METAL FINISH)**

D PC Polished Chrome

- Brushed Nickel BN
- □ ORB Oil Rub Bronze
- BLK Matte Black

INSTALLATION MATRIX									
PREFIX CODE	INSTALLATION TYPE	MATL THICKNESS COMPATIBLE RANGE SUBSTRATES		WET AREAS WITH APPROVED WATERPROOFING	DRY AREAS				
т	<b>Tile</b> PermaTile™ Rough-In	5/32" to 1/2" (4mm to 13mm)	Tile specific cementitious or foam-core 1/2" only	YES	YES				
G	<b>Gypsum Wallboard</b> Surface Mounting Plate	n/a	Wallboard 1/2" or 5/8" Attach to Blocking Only	NO	YES				
ТХ	<b>Tile</b> – Mates with (sold separately)	5/32" to 1/2"	Tile specific cementitious or foam-core	YES	YES				
	PT = Rough-In Only Kit	(4mm to 13mm)	1/2" only	ΓĐ					
РТ	Tile – Mates with (sold separately)	5/32" to 1/2"	Tile specific cementitious or foam-core	YES	YES				
	TX = Trim Only Kit	(4mm to 13mm)	1/2" only	ΓĐ	TLS				
TILE WAR	page TW-F01-400-200201   REV	13 of 13 : 12-15-20							

ΙΝΙΟΤΑΙ Ι ΑΤΙΩΝΙ ΜΑΑΤΟΙΥ



**INNOVATE • ENGINEER • CONNECT** 

TileWare is continually innovating, engineering and connecting new utilities into tile applications. Our objective is to expand the function and usefulness of tile, convincing consumers that mortar based integration permanently fixes difficult mounting problems.

## tilewareproducts.com

info@tilewareproducts.com

**Technical Support:** (828)-322-9273

Hickory, NC (EST)